




EMPLOYEES' RETIREMENT SYSTEM OF RHODE ISLAND



IN THIS ISSUE:

- ➤ Message from the Treasurer
- ➤ 2023 COLA
- ➤ Fund Performance
- ➤ 1099-R information

Office of the General Treasurer James A Diossa, General Treasurer Chairman, ERSRI Board

> 50 Service Avenue, 2nd Floor, Warwick, RI 02886







A message from

GENERAL TREASURER JAMES A. DIOSSA

Dear ERSRI Member,



As your Treasurer, it is my honor to serve as the Chairman of the Employees' Retirement System of Rhode Island (ERSRI). My top priority is ensuring the financial well-being of all Rhode Islanders, especially when it comes to retirement.

ERSRI members are pivotal to our state. Whether it's teachers educating future generations, firefighters saving lives, or state employees shaping policy, the dedication of these workers inspires my commitment to the success of their future.

With the leadership of ERSRI Director Frank Karpinski and the ERSRI team, I am confident that we will establish a more solid financial footing for all workers across the state.

Rhode Islanders deserve the fundamental promise that a lifetime of hard work will be met with the dignity and peace of mind of a secure retirement. I know that our best days lie ahead.

James A Diossa Rhode Island General Treasurer



New tax withholding form required for any member making a change or initiating retirement

Making a federal tax withholding election change?

Effective January 1, 2023, IRS Form W-4P is required for any member making a change or initiating retirement. Existing payees who have received benefit payments prior to December 31, 2022 are not required to submit IRS Form W-4P. Your original withholding election will remain in effect until you file a new IRS Form W-4P or Rhode Island State Tax Withholding Certificate with ERSRI.

Form PP - Rev. January 20 Department of th Internal Revenue	Thouse Pension or Annuity Downson		OMB No. 1545-0074		
Step 1:			୭ ⋒ ว ว		
Enter	(a) First name and middle initial Last name		~ ~ ~ ~ ~ ~ ~ ~ ~		
Personal	Address	(b) :	ocial security number		
Information					
·····	City or town, state, and ZIP code				
	(c) Single or Married filing separately				
Complete St	eps 2-4 ONLY if they apply to warm it	ne for yourself an	d a qualifying industrial		
and how to el	eps 2-4 ONLY if they apply to you; otherwise, skip to Step 5. See pages 2 and 3 for m ect to have no federal income tax withheld (if permitted).	ovo info	- quantying individual.		
Step 2:	Countries (if permitted).	ore informatio	n on each step		
Income					
From a Job	Complete this step if you (1) have income from a job or more than one pension/a jointly and your spouse receives income from a job or a pension/annuity. See pag Do only one of the following.	nnuity, or (2)	are married filing		
and/or	Do only one of the following.	e 2 for exar	nples on how to		
Multiple					
Pensions/	(a) Reserved for future use.				
Annuities	(b) Complete the items below.				
(Including a	(i) If you (and/es				
Spouse's Job/	from all jobs, plus any income entered on Formatte the total taxable	annual nov			
Pension/					
Annuity)					
Amounty)	this one, then enter the total annual taxable payment that pay less an	nually than			
	TIP: To be accurate, submit a 2022 Form W-4P for all other pensions/annuities. Submit of this pensions of the	> s			
	iob(s) if you have not used a 2022 Form W-4P for all other pensions/see to				
If (b)(i) is blank ar	nd this pension/annuity page the	income con	m W-4 for your		
Otherwise, do no	nd this pension/annuity pays the most annually, complete Steps 3-4(b) on this form. t complete Steps 3-4(b) on this form.		page 2.		
Step 3:	If your total income will be deep				
Claim	If your total income will be \$200,000 or less (\$400,000 or less if married filing jointly): Multiply the number of qualifying shifting				
Dependent		11			
and Other	Multiply the number of other dependents by \$500 ▶ \$	_			
Credits	Add other credits such as 4				
	Add other credits, such as foreign tax credit and education tax credits \$	- 1 1			
	Add the amounts for qualifying children, other dependents, and other credits and enter total here.	-			
Step 4	(a) Other credits and enter t	he			
optional):					
	on other income you expect this year that won't have withholding, enter the amount other income here. This may include interest, taxable social sequents.	ld			
djustments ,	other income here. This may include interest, taxable social security, and dividends b) Deductions. If you want tax withhere the amount to the control of t	of L			
~ (Deductions. If you expect to claim deductions other than the basic standard deduction and want to reduce your withholding, use the Deductions Medical Standard deduction expects the results.				
	and want to reduce your withholding, use the Deductions Worksheet on page 3 an enter the result here	n			
	and result riere	d			
(0	 Extra withholding. Enter any additional tax you want withhold from each payment 	4(b) \$			
		4(c) \$	_		
ep 5:					
an					
gn ere L					
re l	our signature (This form is not will in				
re) _{Yo}	pur signature (This form is not valid unless you sign it.) Description Act Notice, see page 3.	nto.			

More information on

ERSRI FUND PERFORMANCE

The Employees' Retirement System of Rhode Island forms the foundation of a secure retirement for the array of state and local public employees that participate in the plan. Under the leadership of Treasurer Magaziner, the fund navigated a difficult financial market environment in 2022. Markets reacted negatively to rising interest rates, the conflict in the Ukraine and continuing impacts from the COVID pandemic.

For calendar 2022, the fund return was negative 5.7% which was a strong outcome when compared to a traditional 60% stock/40% bond portfolio which declined by 16%. The market value of the defined benefit fund was \$9.98 billion as of December 31, 2022. Preliminary information from InvMetrics Public DB Database tracking the results from 56 public DB plans with asset greater than \$1 billion, showed the Rhode Island plan outperforming 94% of the plans over various horizons stretching out to 8 years. Over annualized three-year and five-year periods, the Rhode Island plan returned 7.4% and 7.0% respectively, while median public DB plan greater than \$1 billion returned 4.5% and 5.3% respectively.

These results derive from an asset allocation that emphasizes the basic elements of diversification. Treasurer Diossa has directed the investment staff and external consultants to prepare an asset / liability analysis to reflect the significant shifts in the financial market opportunity set that occurred over 2022.

Data for RI Pension Fund versus Trad 60/40 and Peers (>\$1B)

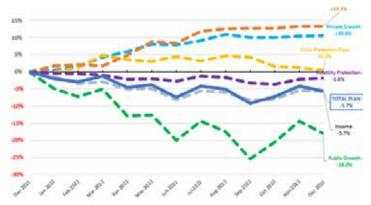
Period	RI Plan	60/40*	Median Peers**
1 Yr	-5.7%	-16.0%	-11.2%
3 Yrs	+7.4%	+1.6%	+4.5%
5 Yrs	+7.0%	+3.5%	+5.3%
7 Yrs	+8.1%	+5.4%	+7.0%
10 Yrs	+7.5%	+5.4%	+6.9%

^{*60/40} is 60% MSCI ACWI (Global Stock) and 40% Bloomberg Aggregate

ERSRI Defined Benefit – Total Plan and Public Market Benchmarks (net-of-fee)



ERSRI Defined Benefit - Total Plan and Asset Allocation Components (net-of-fee)



^{**}Median Peers - Preliminary InvMetrics Public DB > \$1 B

COLA update

AM I ELIGIBLE FOR A COLA IN 2023?

Municipal plans that are part of MERS, and have adopted a COLA provision, provide a 2023 COLA when the actuary determines the individual plan is at least 80% funded as of June 30, 2022. All members of the 76 plans listed below who retired before June 30, 2012 and were previously receiving or eligible for a COLA will receive a COLA beginning the month following their retirement date. Eligible retirees of the 76 MERS plans will see an increase of 3.11% on the first \$28,878 of their annual pension benefit for calendar year 2023, for those who retired on or after 7/1/2015. For those members with retirement dates on or before 6/30/2015, COLA is calculated on the first \$34,654 of the 2023 annual pension benefit

General MERS members of these MERS plans who retired after June 30, 2012 will be eligible to receive a COLA three years after their retirement date or

at their Social Security Normal Retirement Age, whichever is later.

Police and Fire MERS members of these plans who retired between July 1, 2012 and June 30, 2015 will be eligible to receive a COLA three years after their retirement date or when they reach age 55, whichever is later.

Police and Fire MERS members of these plans who retired after June 30, 2015 will be eligible to receive a COLA three years after their retirement date or when they reach age 50, whichever is later.

Current eligible beneficiaries of the Teachers' Survivor Benefit receive the same COLA granted to members of Social Security. The increase, which begins in January 2023, is 8.7% as announced by the Social Security Administration in October 2022.

Employer Plans receiving a COLA in 2023

Albion Fire District (ADMIN

Barrington COLA

Barrington Fire

Bristol

Bristol Police

Burrillville

Burrillville Housing

Burrillville Police

Central Falls Police & Fire

New

Central Falls Schools

Chariho School District

Charlestown

Charlestown Police

Coventry Lighting District

Cranston

Cranston Fire

Cranston Housing

Cranston Police

Cumberland Fire

Cumberland Housing

Cumberland Rescue

East Greenwich

East Greenwich Housing

East Providence Housing

Fast Smithfield Water

Exeter/West Greenwich

Foster/Glocester

Glocester

Glocester Police

Greenville Water

Harrisville Fire District

Harrisville Fire District

(ADMIN)

Hope Valley Fire

Hopkins Hill Fire

Hopkinton

Jamestown

Lincoln Fire District

Lincoln Housing Middletown

Middletown Police & Fire

N. RI Collaborative Adm. Services

Narragansett Housing

New Shoreham

North Kingstown

North Kingstown Fire

North Kingstown Police

North Smithfield

North Smithfield Police

North Smithfield Voluntary

Pascoag Fire District (ADMIN) COLA

Pawtucket

Pawtucket Housing

Portsmouth Fire Department

Portsmouth Police Department

Scituate

Scituate Police Dept COLA

Smithfield

Smithfield COLA

Smithfield Fire

Smithfield Police

South Kingstown

South Kingstown EMT

South Kingstown Housing

Tiogue Fire & Lighting

Tiverton

Tiverton Fire

Tiverton Local 2670A

Town of E. Greenwich-COLA-NCE

Warren C 1566 Warren

Housing

West Greenwich

West Greenwich Police/

Rescue

West Warwick Fire Dept

West Warwick Housing

Woonsocket

Woonsocket Fire

Retirees — your 1099s have been mailed

HOW TO READ YOUR 1099

The 1099-R form provides each payee with detailed information of his or her income for the previous year. ERSRI issues 1099-R forms for retirees by January 31st of each year. You should have already received your form by mail.

Additionally, your 1099-R is available to view or print by logging into your online retirement account on the ERSRI Member Portal.

If did not receive your form by February 15th, please call the ERSRI Member Service Center at (401) 462–7600 to request a replacement 1099–R.

Here is an easy-to-use guide on how to read your 1099-R:

Box 1 - Gross Distribution. This is the sum of all benefits paid to you by ERSRI during the previous calendar year.

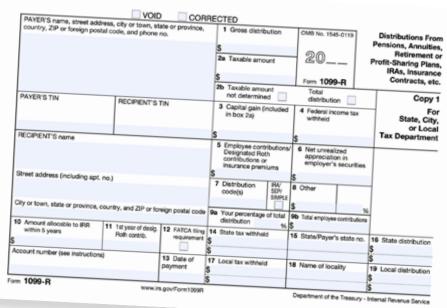
Box 2a - Taxable Amount. This box contains the sum of your benefit payments minus your non-taxable monthly exclusion amounts.

Box 2b - This box is not applicable to ERSRI.

Box 3 - This box is not applicable to ERSRI.

Box 4 - Federal Income Tax Withheld. This box shows any federal income tax withheld from your benefit payments during the year.

Box 5 - Employee Contributions. This box contains the sum of your non-taxable monthly exclusions for the tax year. The "monthly exclusion amount" or "monthly exclusion" is the part of your benefit on which you have already paid taxes. If you made any after-tax contributions to your ERSRI account — for example, regular contributions you



made before 1986 or through a buyback of service time — then you do not have to pay taxes on that part of your benefit. The non-taxable portion of your benefit listed in Box 5 is calculated using the Simplified Method in IRS Publication 575 – Pension and Annuity Income.

Box 6 - This box is not applicable to ERSRI.

Box 7 - Distribution Code. IRS code identifying the distribution you received. These codes are explained on the back of the 1099-R Form.

Boxes 8, 9a, 9b, 10, 11, 12 and 13 - These boxes are not applicable to ERSRI.

Box 14 - State Income Tax Withheld. Any Rhode Island State income tax deducted from your checks is shown in this box. Note: ERSRI does not withhold state income taxes for any state other than Rhode Island.

Box 15 – State/Payer's State No. ERSRI's state tax ID number.

Box 16 – State Distribution. Rhode Island state taxable income.

Boxes 17 through 19 – These three boxes are left intentionally blank and are not applicable to ERSRI.

Ask Frank

"WHAT HAPPENS IF YOU PASS AWAY WHEN YOU'RE STILL WORKING OR AFTER YOU RETIRE?"



As an **Active Member**, if
you pass away
while you're
still working, a
payment will be
made to your listed
beneficiary of
your contributions
without interest.
If the death

occurred while you were an actively employed member or while you were on an official leave, a death benefit will be paid equal to \$800 for each year of service to a minimum \$4,000 and a maximum of \$16,000.

Additionally, if you had at least 5 years of contributing service and your spouse or domestic partner is your designated beneficiary, then they'll have the option to receive a monthly pension benefit in lieu of a return of contributions. If you don't want to name a spouse or domestic partner as your beneficiary and would like to name another person, you may do so. Be sure to check the "OAP" box on the beneficiary form to elect this option. If you are a Police or Fire member, it is important to know that making the OAP election may result in lower benefits to your spouse or domestic partner.

If you are a **Retiree** and didn't select a survivor pension benefit option at the time of your retirement, a lump-sum benefit will be payable to your estate consisting of your remaining member contributions, if any.

Also, a death benefit will be paid of \$800 for each year of service to a minimum \$4,000 and a maximum of \$16,000. This amount reduces 25% each year after you retire, down to a minimum of \$4000.

To learn more about ERSRI death and survivor benefits, we encourage you to visit our website at www.ersri.org. You can review your designated beneficiary on file by logging into the ERSRI Member Portal.



To download a Beneficiary Designation form, refer to the "ERSRI Forms" header on our website.

Completed beneficiary designation forms, which must be notarized, should be mailed to the address on the form

Frank Karpinski ERSRI Executive Director